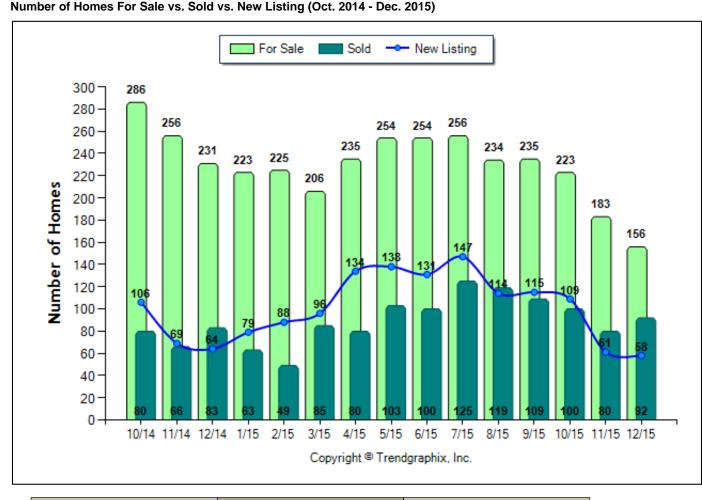
Location: 9-Sumner County

•		
Property Types: Site Built - Resale/Existing -	- All Properties - All Lot Sizes	
Price Range: \$150,000 - \$249,999	SQFT Range: 0 - No Limit	E
Full Baths: 0 - No Limit	Half Baths: 0 - No Limit	

Bedrooms: 0 - No Limit Year Built: 0 - No Limit



Number of Homes For	Sale vs. Sold vs. M	New Listing (Oct.	2014 - Dec. 2015)
---------------------	---------------------	-------------------	-------------------

	Curnt vs. Prev Month Curnt vs. Same Month 1 Yr Ago			Curnt	t vs. Same Qtr 1 Y	Ago			
	Dec. 15	Nov. 15	% Change	Dec. 15	Dec. 14	% Change	Oct. 15 to Dec. 15	Oct. 14 to Dec. 14	% Change
For Sale	156	183	-14.8% 🔻	156	231	-32.5% 🔻	562	773	-27.3% 🔻
New Listing	58	61	-4.9% 🔻	58	64	-9.4% 🔻	228	239	-4.6% 🔻
Sold	92	80	15% 📥	92	83	10.8% 📥	272	229	18.8% 📥

December 2015 is a Seller's market**

Home For Sale in December 2015 is 156 units. It is down 14.8% compared to the last month and down 32.5% compared to the last year. Home Listed in December 2015 is 58 units. It is down 4.9% compared to the last month and down 9.4% compared to the last year. Home Closed in December 2015 is 92 units. It is up 15% compared to the last month and up 10.8% compared to the last year.

**Buyer's market: more than 6 months of inventory based on closed sales. Seller's market: less than 3 months of inventory based on closed sales. Neutral market: 3 - 6 months of inventory based on closed sales.

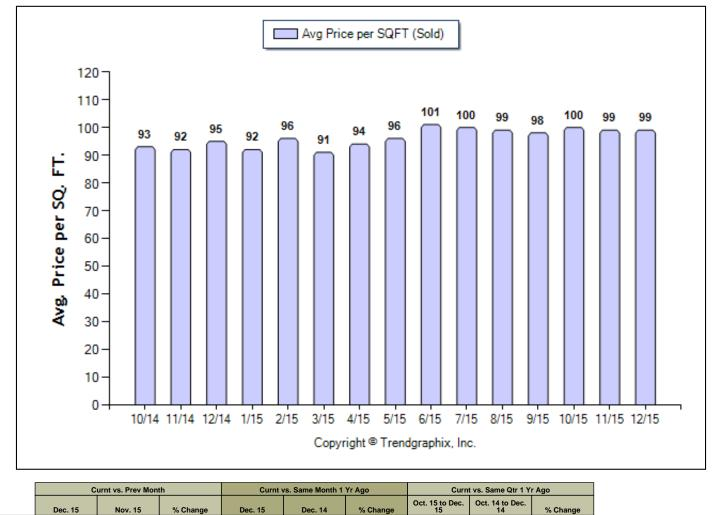
All reports are published January 2016, based on data available at the end of December 2015. All reports presented are based on data supplied by the MTRMLS. MTRMLS does not guarantee or is not in anyway responsible for its accuracy. Data maintained by the MTRMLS may not reflect all real estate activities in the market. Information deemed reliable but not guaranteed.

Location: 9-Sumner County

Property Types: Site Built - Resale/Existing - All	Properties - All Lot Sizes
Price Range: \$150,000 - \$249,999	SQFT Range: 0 - No Limit
Full Baths: 0 - No Limit	Half Baths: 0 - No Limit

Bedrooms: 0 - No Limit Year Built: 0 - No Limit

Average Price per SQFT (Sold) (Oct. 2014 - Dec. 2015)



December 2015 Average Sold Price per Square Footage is Neutral**

0%

99

Average Sold Price per Square Footage in December 2015 is \$99. It is the same as compared to the last month and up 4.2% compared to the last year.

95

4.2% 🖊

93.44

6.3% 🍐

99.37

99

**Based on 6 month trend - Appreciating/Depreciating/Neutral.

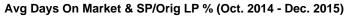
99

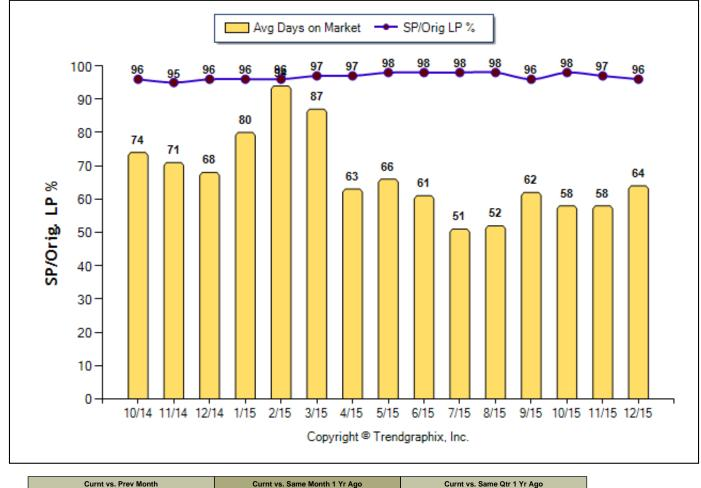
Avg. Sq. Ft. Price (Sold)

All reports are published January 2016, based on data available at the end of December 2015. All reports presented are based on data supplied by the MTRMLS does not guarantee or is not in anyway responsible for its accuracy. Data maintained by the MTRMLS may not reflect all real estate activities in the market. Information deemed reliable but not guaranteed.

Location: 9-Sumner County

Property Types:	Site Built - Resale/Existing - All Properties - All	I Lot Sizes	
Price Range:	\$150,000 - \$249,999	SQFT Range: 0 - No Limit	Bedrooms: 0 - No Limit
Full Baths:	0 - No Limit	Half Baths: 0 - No Limit	Year Built: 0 - No Limit





	Curnt vs. Prev Month			Curnt vs. Same Month 1 Yr Ago			Curn	t vs. Same Qtr 1 Y	r Ago
	Dec. 15	Nov. 15	% Change	Dec. 15	Dec. 14	% Change	Oct. 15 to Dec. 15	Oct. 14 to Dec. 14	% Change
Days on Market	64	58	10.3% 📥	64	68	-5.9% 🔻	60	71	-15.5% 🔻
Sold/Orig LP Diff. %	96	97	-1% 🔻	96	96	0%	97	96	1% 📥

December 2015 Average Days on Market trend is Rising**

Average Days on Market in December 2015 is 64. It is up 10.3% compared to the last month and down 5.9% compared to the last year.

December 2015 Sold/Original List Price Ratio Remains Steady**

Sold/Original List Price % in December 2015 is 96%. It is down 1% compared to the last month and the same as compared to the last year.

**Based on 6 month trend - Rising/Falling/Remains Steady.

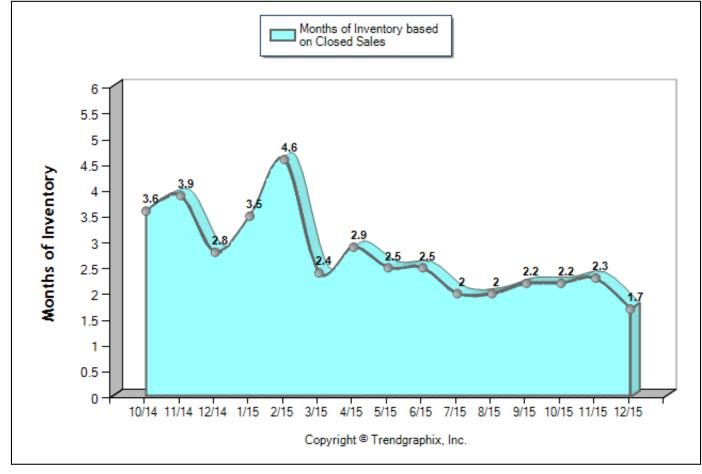
All reports are published January 2016, based on data available at the end of December 2015. All reports presented are based on data supplied by the MTRMLS. MTRMLS does not guarantee or is not in anyway responsible for its accuracy. Data maintained by the MTRMLS may not reflect all real estate activities in the market. Information deemed reliable but not guaranteed.

Location: 9-Sumner County

Property Types: Site Built - Resale/Existing - A	All Properties - All Lot Sizes
Price Range: \$150,000 - \$249,999	SQFT Range: 0 - No Limit
Full Baths: 0 - No Limit	Half Baths: 0 - No Limit

Bedrooms: 0 - No Limit Year Built: 0 - No Limit

Months of Inventory Based on Closed Sales (Oct. 2014 - Dec. 2015)



	Curnt vs. Prev Month			Curnt vs. Same Month 1 Yr Ago			Curnt vs. Same Qtr 1 Yr Ago		
	Dec. 15	Nov. 15	% Change	Dec. 15	Dec. 14	% Change	Oct. 15 to Dec. 15	Oct. 14 to Dec. 14	% Change
Months of Inventory (Closed Sales)	1.7	2.3	-26.2% 🔻	1.7	2.8	-39.5% 🔻	2.1	3.4	-38.5% 🔻

December 2015 is a Seller's market**

Months of Inventory based on Closed Sales in December 2015 is 1.7. It is down 26.2% compared to the last month and down 39.5% compared to the last year.

**Buyer's market: more than 6 months of inventory based on closed sales. Seller's market: less than 3 months of inventory based on closed sales. Neutral market: 3 - 6 months of inventory based on closed sales.

All reports are published January 2016, based on data available at the end of December 2015. All reports presented are based on data supplied by the MTRMLS does not guarantee or is not in anyway responsible for its accuracy. Data maintained by the MTRMLS may not reflect all real estate activities in the market. Information deemed reliable but not guaranteed.